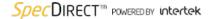




FWAVE LLC - REVIA Synthetic Roofing Shingles SPEC ID: 44045

FWave LLC 921 S. Burleson Blvd. Burleson, TX 76028 United States

This report is for the exclusive use of Intertek's Client and is provided pursuant to the agreement between Intertek and its Client. Intertek's responsibility and liability are limited to the terms and conditions of the agreement. Intertek assumes no liability to any party, other than to the Client in accordance with the agreement, for any loss, expense or damage occasioned by the use of this report. Only the Client is authorized to permit copying or distribution of this report and then only in its entirety. Any use of the Intertek name or one of its marks for the sale or advertisement of the tested material, product or service must first be approved in writing by Intertek. The observations and test results in this report are relevant only to the sample tested. This report by itself does not imply that the material, product, or service is or has ever been under an Intertek certification program.



LISTING INFORMATION

REVIA™ Synthetic Roofing Shingles are non-asphaltic, granule-free, proprietary polymer blend shingles designed to install like asphalt shingles. A 1-inch wide, reinforced nailing area guides the installer to properly place nails.

"REVIA™ Synthetic Roofing Shingles" collectively refers to these four (4) models:

- REVIA[™] Performance Architectural Synthetic Roofing Shingles
- REVIA™ Designer Slate Estate Series Synthetic Roofing Shingles (Chamfer Tabs)
- REVIA™ Designer Slate American Blend Synthetic Roofing Shingles (Square Tabs)
- REVIA™ Hand Split Shake Shingles
- REVIA™ Classic Slate Shingles

CODE COMPLIANCE RESEARCH REPORT

EVALUATION METHOD	BUILDING CODE	CCRR NO.
ICC-ES AC513	2021, 2018, 2015 IBC 2021, 2018, 2015 IRC 2023, 2020 FBC	CCRR-0283

REVIA™ Synthetic Roofing Shingles must be installed over ASTM D226 Type II underlayment.

Test Standard	Test Type	Rating
ASTM E108	Roof Fire Classification	Class A
CAN/ULC S107	Roof Fire Classification	Class A
ANSI/FM 4473	Hail Impact	Class 4
UL 2218	Hail Impact	Class 4
ASTM D3161	Wind Resistance	Class F
ASTM D7158	Wind Resistance	Class H
TAS-107	Wind Resistance of Type 1, Non-Rigid, Discontinuous Roofing	PASS
TAS-100	Wind and Wind Driven Rain Resistance of Roofing	PASS
TAS-110	4500 Hour Weatherization and Physical Properties of Roofing Components	PASS

FLORIDA PRODUCT APPROVAL

PRODUCT	REPORT NO.	
REVIA Synthetic Roofing Shingles	FL. No. 30436	

Attribute Value Code Reports Yes



Criteria UL 2218 (2012)

Criteria ASTM D7158/D7158M (2011)
Criteria ASTM D3161/D3161M (2012)

Criteria FM 4473 (2011)
Criteria ASTM E108 (2017)

Criteria CAN / ULC S107 2010 Ed. 3 (R2016)

Criteria ICC-ES AC513 (2019)

CSI Code 07 31 00 Shingles and Shakes

Listing Section ROOFING MATERIALS

Spec ID 44045



Code Compliance Research Report CCRR-0283

Issue Date: 07-26-2018 Revision Date: 07-24-2023 Renewal Date: 07-31-2024

DIVISION: 07 – THERMAL AND MOISTURE PROTECTION Section: 07 31 00 – Shingles and Shakes

REPORT HOLDER: Fwave LLC 921 S. Burleson Blvd Burleson, TX 76028 (817) 754-9021 www.f-wave.com

REPORT SUBJECT: REVIA™ SYNTHETIC ROOFING SHINGLES:

- REVIA™ PERFORMANCE ARCHITECTURAL SYNTHETIC ROOFING SHINGLES
- REVIA™ DESIGNER SLATE ESTATE SERIES SYNTHETIC ROOFING SHINGLES
- REVIA™ DESIGNER SLATE AMERICAN BLEND SYNTHETIC ROOFING SHINGLES
- REVIA™ HAND SPLIT SHAKE SHINGLES
- REVIA™ CLASSIC SLATE SHINGLES

1.0 SCOPE OF EVALUATION

- **1.1** This Research Report addresses compliance with the following Codes:
- 2021, 2018 and 2015 International Building Code® (IBC)
- 2021, 2018 and 2015 International Residential Code® (IRC)
- 2023, 2020 Florida Building Code and Florida Building Code - Residential, Including High Velocity Hurricane Zones (see Section 9)

NOTE: This report references the most recent code editions noted. Section numbers in earlier versions may differ.

- **1.2** *REVIA Synthetic Roofing Shingles* have been evaluated for the following properties:
- Fire Classification
- Weather Resistance
- Wind Resistance
- Durability
- Impact Resistance

- **1.3** REVIA Synthetic Roofing Shingles have been evaluated for the following uses:
- Alternative to standard asphalt roofing shingles or slate roofing, providing a Class A fire-rated roof covering when installed according to the manufacturer's instructions and this report

2.0 STATEMENT OF COMPLIANCE

REVIA Synthetic Roofing Shingles comply with the Codes listed in Section 1.1, for the properties stated in Section 1.2, and uses stated in Section 1.3, when installed as described in this report, including Conditions of Use stated in Section 6.0.

3.0 DESCRIPTION

REVIA Synthetic Roofing Shingles are non-asphaltic, granular-free, single-piece products molded from a proprietary blend of synthetic polymer materials to simulate an architectural asphalt, or slate shingle. The nominal size of each shingle is 39-3/8 inches long x 14 inches wide. Shingles and slate shingles are manufactured in various colors. See Figures 1, 2, 3, 4, and

4.0 PERFORMANCE CHARACTERISTICS

4.1 Fire Classification: *REVIA Synthetic Roofing Shingles* are classified as a Class A roof covering for combustible decks in accordance with IBC Section 1505.1 and IRC R902.1 when used in conjunction with an underlayment that complies with ASTM D226, Type II. See Section 5.2.1 for underlayment installation.

4.2 Wind Resistance:

4.2.1 When installed in accordance with this report, *REVIA Synthetic Roofing Shingles* are classified as Class H in accordance with ASTM D7158 and Class F in accordance with ASTM D3161 for use with design wind speeds in accordance with IBC 1504.1 (Table 1504.1.1) or R905.2 (Table R905.2.4.1).







4.2.2 REVIA Synthetic Roofing Shingles meet the requirements of TAS-107 as defined in the 2023 and 2020 Florida Building Code – Residential R905.2.6.1.

4.3 Other Performance Characteristics:

- **4.3.1** Wind and Wind-Driven Rain *REVIA Synthetic Roofing Shingles* meet the requirements of TAS 100 for the HVHZ as defined in the 2023 and 2020 *Florida Building Code*.
- **4.3.2** REVIA Synthetic Roofing Shingles meet the material testing requirements of TAS-110 for products in the HVHZ as defined in the 2023 and 2020 Florida Building Code Section 1523.1.
- **4.3.3** Impact Resistance *REVIA Synthetic Roofing Shingles* are classified as a Class 4 roof covering in accordance with ANSI / FM 4473 and UL 2218.

5.0 INSTALLATION

- **5.1** REVIA Synthetic Roofing Shingles must be installed in accordance with the manufacturer's published installation instructions, the applicable Code, and this Research Report.
- **5.2** The shingles must be installed on solid sheathing and a minimum slope of 3:12. Solid sheathing must be a minimum of 15/32 inch thick exterior grade plywood or 7/16 inch thick Oriented Strand Board (OSB). Sheathing must be adequate and fastened to resist the wind loads as specified by IBC Section 1609 or IRC Section R301.2 for components and cladding.
- **5.3** Underlayment must be installed in accordance with applicable Code requirements. In areas where the average daily temperature in January is 25°F or less, or where there is a possibility of ice forming along the eaves and causing a backup of water, an ice barrier is required per IBC 1507.2.8.2 or IRC R905.1.2. Acceptable ice barrier consists of at least two layers of underlayment cemented together, or of a self-adhering polymer-modified bitumen sheet. The ice barrier must extend from the eaves edge to a point 24 inches inside the exterior wall line of the building.
- **5.4** The shingles must be installed starting with a row of *REVIA* Starter Shingles (see Figure 2). The starter shingles must extend 3/8 inch over the eaves and rakes and must be

- installed with six fasteners installed per the manufacturer's instructions.
- **5.5** The shingles are installed using a minimum 6-1/2-inch diagonal offset. Shingles are secured to the sheathing using a minimum six fasteners per shingle, installed between dashed "Nail Between Lines" marked on each shingle. Fasteners must be sufficient length to allow 3/4 inch penetration of the sheathing.
- **5.6** Hips, ridges, and valleys must be flashed as specified in the manufacturer's published installation instructions.
- **5.7** Flashing and edge materials shall meet the minimum requirements of IBC Section 1503.2 and 1507.2.8 or IRC Section R905.2.8.
- **5.8** Reroofing requires that existing roof covering and underlayment must be completely removed, and damaged sheathing replaced prior to installing *REVIA Synthetic Roofing Shingles*.

6.0 CONDITIONS OF USE

- **6.1** REVIA Synthetic Roofing Shingles must be installed in accordance with the manufacturer's published installation instructions, the applicable Code, and this Research Report. A copy of the manufacturer's instructions must be available on the jobsite during installation. In the event of a conflict, this report governs.
- **6.2** Compatibility of the supporting construction materials with all fasteners are subject to approval by the Code Official.
- **6.3** REVIA Synthetic Roofing Shingles are manufactured under a quality control program with inspections by Intertek Testing Services NA, Inc.

7.0 SUPPORTING EVIDENCE

- **7.1** Manufacturer's drawings and installation instructions.
- **7.2** Reports of tests of roof coverings demonstrating compliance with ASTM E108, ASTM D3161, ASTM D7158, UL 2218-10, ANSI/FM 4473-11.



ACCREDITED
Product Certification
Agency
PCA-101

545 E. Algonquin Road • Arlington Heights • Illinois • 60005 intertek.com/building



- **7.3** Reports of wind and wind-driven rain resistance tests of roof coverings demonstrating compliance with 2023 and 2020 *Florida Building Code*, Standards TAS-100, TAS-107, and TAS-110.
- **7.4** Data in accordance with ICC-ES AC513, Alternative Strip Shingle Steep-slope Roof Coverings, dated October 2021 (editorially revised April 2022).
- **7.5** Reports of testing in accordance with ICC-ES AC07, dated Feb 2014 (editorially revised April 2018), including fire classification, weathering, and retention of fire-retardant qualities.
- **7.6** Reports of testing in accordance with ICC-ES AC438, dated June 2017, including fire classification, tear resistance, pliability, fastener pull-through, wind resistance, temperature cycling, and wind-driven rain.
- **7.7** Intertek Listing Report for "Fwave LLC" at www.bpdirectory.intertek.com (reference Spec ID 44045).
- **7.8** Documentation of an Intertek approved quality control system for the manufacturing of products recognized in this report.

8.0 IDENTIFICATION

The REVIA Synthetic Roofing Shingles are identified with the:

- Name of the report holder (Fwave LLC), address and telephone number, and the product name (REVIA Synthetic Shingles)
- Statement "Install on solid sheathing, min slope 3:12"
- Reference these standards on the label:
 - o Fire Classification: ASTM E108 Class A
 - Wind Resistance: ASTM D3161, Class F; ASTM D7158, Class H
 - o Impact Resistance: ANSI/FM4473 Class 4; UL2218, Class 4
- "See CCRR-0283 at https://bpdirectory.intertek.com
- Intertek Mark (example shown below), including the Code Compliance Research Report number, CCRR-0283.



9.0 FLORIDA BUILDING CODE

- **9.1 Scope of Evaluation:** The *REVIA Synthetic Roofing Shingles* were evaluated for compliance with the 2023 and 2020 *Florida Building Code, including Section 1512, High velocity Hurricane Zones General.*
- **9.2 Conclusion:** The *REVIA Synthetic Roofing Shingles* described in Sections 2.0 through 7.0 of this Research Report, comply with the 2023 and 2020 *Florida Building Code*:
- The shingles have been evaluated for compliance with the High-Velocity Hurricane Zone provisions of the 2023 and 2020 Florida Building Code

Intertek is an approved evaluation entity and quality assurance entity pursuant to Florida Statute 553.842 – *Product Evaluation and Approval*

10.0 CODE COMPLIANCE RESEARCH REPORT USE

- **10.1** Approval of building products and/or materials can only be granted by a building official having legal authority in the specific jurisdiction where approval is sought.
- **10.2** Code Compliance Research Reports shall not be used in any manner that implies an endorsement of the product by Intertek.
- **10.3** Reference to the https://bpdirectory.intertek.com is recommended to ascertain the current version and status of this report.





545 E. Algonquin Road • Arlington Heights • Illinois • 60005 intertek.com/building



TABLE 1 - CODE REFERENCES (SECTIONS)

Property	2021 IBC	2021 IRC	2023 FBC Building	2023 FBC Residential
Alternative Materials	104.11	R104.11	104.11	R101.2
Fire Classification	1505.1	R902.1	1505.1	R902.1
Wind Resistance	1504.1	R905.2.4.1	1507.2.7.1	R905.2.6.1
HVHZ			1512.2.2, 1518.7	R4402.1

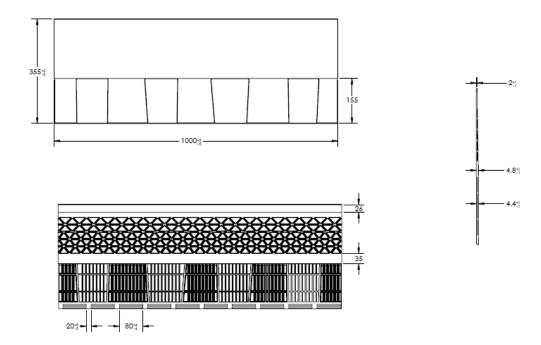


FIGURE 1 - REVIA PERFORMANCE ARCHITECTURAL ROOFING SHINGLE - FRONT, PROFILE, BACK, AND DETAILS

This Code Compliance Research Report ("Report") is for the exclusive use of Intertek's Client and is provided pursuant to the agreement between Intertek and its Client. Intertek's responsibility and liability are limited to the terms and conditions of the agreement. Intertek assumes no liability to any party, other than to the Client in accordance with the agreement, for any loss, expense or damage occasioned by the use of this Report. Only the Client is authorized to permit copying or distribution of this Report and then only in its entirety, and the Client shall not use the Report in a misleading manner. Client further agrees and understands that reliance upon the Report is limited to the representations made therein. The Report is not an endorsement or recommendation for use of the subject and/or product described herein. This Report is not the Intertek Listing Report covering the subject product and utilized for Intertek Certification and this Report does not represent authorization for the use of any Intertek certification marks. Any use of the Intertek name or one of its marks for the sale or advertisement of the tested material, product or service must first be approved in writing by Intertek.



ACCREDITED Product Certification Agency

545 E. Algonquin Road • Arlington Heights • Illinois • 60005 intertek.com/building



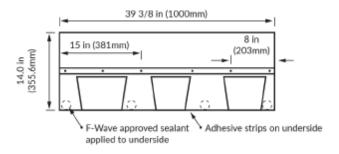


FIGURE 2 - REVIA ROOFING SHINGLE STARTER PIECE

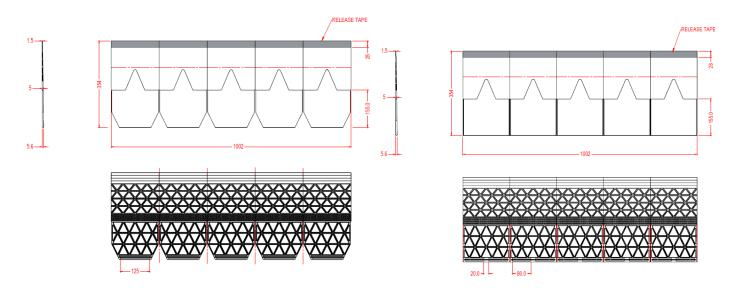


FIGURE 3 - REVIA DESIGNER SLATE ESTATE SERIES SHINGLE PROFILE, FRONT, BACK

FIGURE 4 - REVIA DESIGNER SLATE AMERICAN

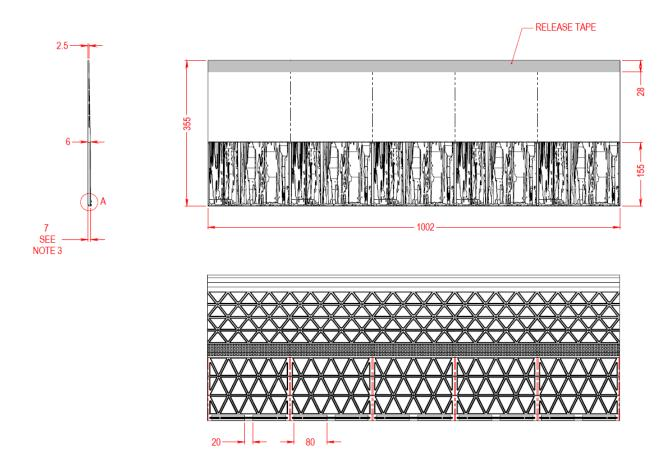
BLEND SHINGLE - PROFILE, FRONT, BACK





545 E. Algonquin Road • Arlington Heights • Illinois • 60005 intertek.com/building





- NOTE:

 1. PRODUCT SHOWN IS IN ITS UNTRIMMED FORM
 2. GLUE DIMENSIONS ARE TO BE MEASURED AFTER APPLICATION, WHILST GLUE IS HOT
 3. PRODUCT THICKNESS CAN VARY DUE TO SHAKE PATTERN

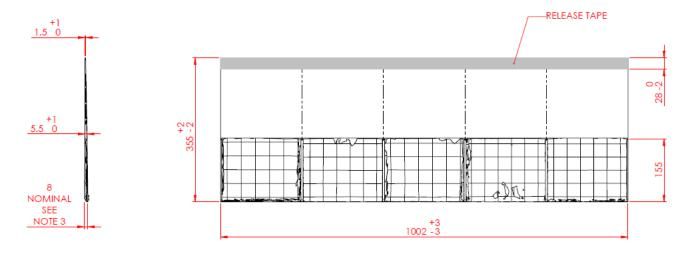
FIGURE 5 - REVIA HAND SPLIT SHAKE SHINGLES - FRONT, PROFILE, BACK, AND DETAILS

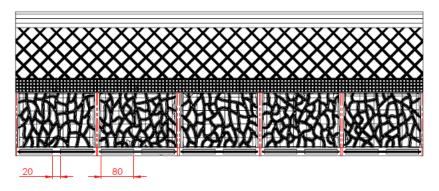




545 E. Algonquin Road • Arlington Heights • Illinois • 60005 intertek.com/building







NOTE:
1. PRODUCT SHOWN IS IN ITS UNTRIMMED FORM
2. GLUE DIMENSIONS ARE TO BE MEASURED AFTER APPLICATION, WHILST GLUE IS HOT
3. PRODUCT THICKNESS CAN VARY DUE TO CLASSIC SLATE PATTERN

FIGURE 6 – REVIA CLASSIC SLATE SHINGLES - FRONT, PROFILE, BACK, AND DETAILS





545 E. Algonquin Road • Arlington Heights • Illinois • 60005 intertek.com/building